



Available in 3 Models:

SP3D VM150 VM450



VisionPro Series

3D SOLDER PASTE INSPECTION

VisionPro is the latest in ASC International's line of class leading 3D solder paste inspection systems. **VisionPro** incorporates the most advanced, rapid 3D inspection technology into a new vibration free platform engineered for performance. Designed with feature rich software including one click measurements, real-time SPC run charts, customized data reports and onboard work instructions... **VisionPro** is the most cost effective, user friendly and production oriented SPI system available in the industry today. Building on more than 20 years of business and more offline installations worldwide than all other current manufacturers combined, you can count on ASC International as your long term SPI solution provider.

System Features:

Best in Class Gage R&R - (ANOVA Study) • Best in Class Accuracy
Real-Time Data Collection with SPC • Customized Data Reports • Online Work Instructions
One Click Automated Measurement of Height, Width, Area and Volume Rapid High Resolution 3D Sensor Technology
Wide Range of Measurement Applications Such as Solder Paste, Adhesives, Thick Film, Grease, and More...

VisionPro - Light Years Ahead



LaserVision SP3D

System Features

- Intuitive Easy to Learn User Interface
- · Accurate and Repeatable Measurements of Height, Width, Area and Volume
- Excellent 3D Graphics for Qualitative Analysis
- Fully Integrated Real Time SPC Run Charts and Histograms
- Customized Data Reports with Data Tag Traceability
- 4 Unique and Flexible Operating Modes
- Simple USB Interface for Service Free Maintenance

System Includes:

- Windows® XP Pro / Windows® 7 OS
- Dell 2.5+ GHz CPU with 20"+ LCD Monitor
- High Resolution Color CMOS Camera and Class II Laser
- Large Anti-Static Work Surface
- Hardware / Software Reference Manuals
- 12 Month Warranty with Free Online Technical / Training Sessions

Ontions

- Siemens® Criterion SPC Software for Advanced Data Collection and Analysis
- Manual X-Y Stage with Board Fixture
- NIST Calibration Tool
- Laser Scanning Module 3D Profiles
- Large FOV Sensor
- · Extended Warranty

The **LaserVision SP3D** combines laser measurement

accuracy with Automatic Data Collection (ADC) for

real-time control of SMT stencil printing process.

With its Windows® XP/7 OS and service free USB

interface, the **SP3D** is easy to learn and operate,

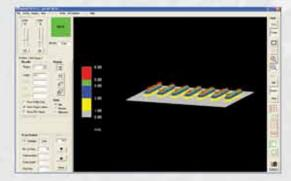
making it the most cost effective SPI solution for

the SMT manufacturer concerned with improving

printing quality and production yields.

Automated Measurements

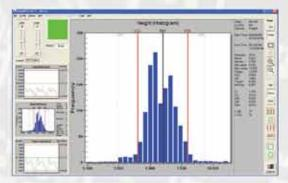
To obtain automated measurements on the \$\text{SP3D}\$, position the circuit board under the system's laser-based vision sensor to the desired location. Simply click the green run button to automatically calculate the solder paste height, width, area and volume. Automated measurements reduce the errors associated with operator to operator variations.



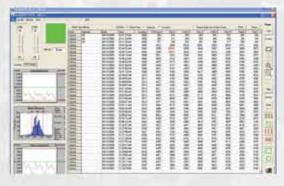
3D Scanning Laser

The **\$P3D's** optional laser scanning feature provides 3D profiling capabilities along with added accuracy and repeatability due to increased data acquisition. This feature also provides a second layer of analysis to establish proper corrective actions based upon qualitative defect attributes.

Onboard SPC Features



Real Time SPC Charts



Customized Data Reports

The onboard SPC software is a powerful tool that helps operators control the critical stencil printing process. Data collected by the **SP3D** is instantly charted by the integrated SPC software. Calculations crucial to the printing performance are managed by the following information:

- User Defined LSL, Target and USL
- X-bar / R and Histogram Charting
- Min / Max / Median Values
- Cp / Cpk / Cr and Lower Z Values

International coso?

VisionMaster 150/450

The **VisionMaster 150/450** system is sophisticated, 3-dimensional technology coupled with an intuitive Windows® XP/7 interface and packaged in a rugged, bench-top system designed for the electronics production floor. With only a few minutes of training, an operator can perform accurate 3D measurements of solder paste pads, BGA's and many other PCB features. The completely automatic measurement process eliminates operator errors and offers excellent measurement repeatability. This makes the **VisionMaster 150/450** an exceptional value for the electronics manufacturer concerned with improving production yields.



Automated Measurements

To obtain measurements on the VM150/450, position the circuit board under the system's sensor to the desired location. Use manual, semi-automatic or full automatic mode to measure any of seven solder paste characteristics.



3D Color Profile Analysis

The **VM150/450** allows operators to obtain 3D color profiles for fast and accurate paste analysis. Operators may use these profiles to help them determine what corrections are needed in their solder paste printing process, thereby reducing down time and the high cost of rework.

System Features:

- Intuitive Easy to Learn User Interface
- The Most Advanced True 3D Sensor Technology
- Best in Class Gage R&R (ANOVA Study)
- Measures 7 Distinct Characterstics Including Height, and Volume
- Excellent 3D Graphics for Qualitative Analysis
- Fully Integrated Real Time SPC Run Charts and Histograms
- Customized Data Reports with Data Tag Traceability
- 4 Unique and Flexible Operating Modes
- Simple USB Interface for Service Free Maintenance

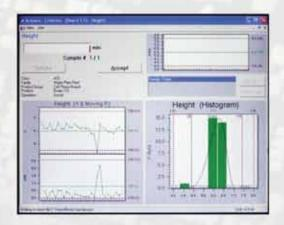
System Includes:

- Windows® XP Pro / Windows® 7 OS
- Dell 2.5+ GHz CPU with 20"+ LCD Monitor
- High Resolution Color CMOS Camera
- Large Anti-Static Work Surface
- Hardware / Software Reference Manuals
- 24 Month Warranty with Free Online Technical / Training Sessions Ontions:
- Siemens® Criterion SPC Software for Advanced Data Collection and Analysis
- Manual X-Y Stage with Board Fixture
- NIST Calibration Tool
- · Large FOV Sensor
- Extended Warranty

Advanced Defect Analysis

The optional Siemens® Criterion SPC software provides advanced data collection and defect analysis. Data collected is instantly charted by the integrated SPC software. Calculations crucial to the printing performance are managed by the following information:

- User Defined LSL, Target and USL
- X and Moving Range
- X-Bar and Sigma
- X-Bar and Range
- Histograms
- P Chart, np chart, c chart and u chart
- Pareto, Weighted Pareto for Defects and Corrective Actions
- · Variance and standard deviation
- Skewness, Kurtosis and Chi-squared for Goodness of Fit
- Min., Max. and Median values
- Cr, Cp, Cpk and lower Z values



System Specifications

Maximum Object Thickness

Standard Work Surface (W x L)

Throat Depth (Sensor to Rear support)

System Computer

Electrical Requitements

Ambient Operating Tempurature

Ambient Operating Humidity

System Weight

System Weight (CRATED)

Measurement Capability

SPC Charting/ Data Reports

Work Instructions

Sensor Specifications

Measurement Principal

Camera(Pixel)

Lateral Resolution

FOV Size

7. Resolution

Measurement Range

Illumination

Inspection Performance

Inspection Speed

Static Repeatability

Gage R & R (+/- 50% tolerance on PCB)

Minimum Paste Deposit Size (X,Y)

SP3D

5.1 cm (2.0 inches)

41 x 53 cm (16 x 21 in.)(Custom Size Avbl.)

2.5 ghz, 1.0 gb ram, Windows XP / 7

100 - 240 VAC, 50 - 60 Hz, 2 Amps

5 to 38 C (40 to 100 F)

<90 % Non Condensing

36 Kg (80 Lbs)

59 Kg (130 Lbs)(Not Including PC and Monitor)

Height, Volume, Area, Width, Length, 3D Defect Analysis

Integrated

Built In

Laser Triangulation

1280 x 1024

3.5um (.14 mils) 4.8mm x 3.6mm (186 mils x 142 mils)

25um (01 mils)

2.5mm (100 mils)

Led White Light with Laser

VisionMaster 150

5.1 cm (2.0 inches)

41 x 53 cm (16 x 21 in.)(Custom Size Avbl.)

38 cm (15 Inches)

2.5 ghz, 1.0 gb ram, Windows XP/7

100 - 240 VAC, 50 - 60 Hz, 2 Amps

5 to 28 C (40 to 82 F)

<90 % Non Condensing

3D Phase Shift Moire

2.8mm x 2.1mm (110 mils x 83 mils)

36 Kg (80 Lbs)

59 Kg (130 Lbs)(Not Including PC and Monitor)

Height, Volume, Area, Width, Length, 3D Defect Analysis

Integrated **Built In**

640 x 480

4.3um (.1 mils)

36um (014 Mils)

366um (14.4 mils)

Halogen Based White Light

VisionMaster 450

41 x 53 cm (16 x 21 in.)(Custom Size Avbl.)

59 Kg (130 Lbs)(Not Including PC and Monitor)

Height, Volume, Area, Width, Length, 3D Defect Analysis

2.5 ghz, 1.0 gb ram, Windows XP / 7

100 - 240 VAC, 50 - 60 Hz, 2 Amps

5.1 cm (2.0 inches)

38 cm (15 Inches)

5 to 28 C (40 to 82 F)

36 Kg (80 Lbs)

Integrated

Built In

<90 % Non Condensing

3D Phase Shift Moiré 1280 x 1024

6.8um (.27 mils)

8.7mm x 6.2mm (343 mils x 242 mils)

.48um (.019 Mils)

488um (19.2 mils)

LED Based White Light

Height Accuracy on cal target

60 frames/sec.

2.5um (.1 mil)

<10%

2um (.8 mils)

127um (5 mils)

Optional Large FOV SP3D System

FOV 25mm x 17.9mm (1.0 x .7 inches)

4um (.17 mil) Resolution CMOS Color Camera 10Mp Camera

1 Second FOV 3D

1um (.04 mils)

<<10%

1um (.04 mils) 51um (2 mils)

3 Seconds FOV 3D

1um (.04 mils)

<<10%

1um (.04 mils)

51um (2 mils)

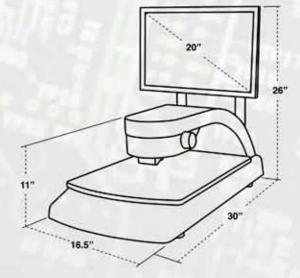












VisionPro - Light Years Ahead



For More Information:

ASC International

1799 County Road 90, Suite 6

Maple Plain, MN 55359 U.S.A.

E-mail: info@ascinternational.com

Toll Free: 1-888-478-2912 (USA Only)

Tel: USA 763-479-6210 Fax: USA 763-479-6206

Web: www.ascinternational.com

www.SolderPasteInspection.com